



LINERIO Slat Panels



FREEDOM BEGINS AT HOME

At VOX we believe that a real freedom begins at home, and the interior is more about your individual needs and lifestyle rather than a specific style. That is why we inspire, advise and provide comprehensive interior design solutions - matched collections of furniture, doors, floors and decorative walls.






LINERIO PANELS. WALLS WITH DEPTH


Each element of the interior matters. They all affect its atmosphere and the way we feel about it. That is why, when we finish walls, we need to decide what role they will play - the quiet hero in the background or the crowning glory of the interior. Irrespective of your choice, the Linerio panels will help you to achieve your goal. They will give the interior a unique character and help to designate different zones. The final effect depends on which of the three available lines you choose - we offer lines S, M, or L, which differ in the width and depth of the slats and in colours. Natural, Mocca, and Chocolate shades will be perfect for home interior.






LINERIO S-LINE

S-line panels with the narrowest slats will emphasize the height of the room and give it a unique atmosphere. Lay them on a selected part of the wall to visually define different zones in the interior and create a functional, calming background for your leisure activities.





S-LINE

Vertically, horizontally, or diagonally? Decide for yourself how to use the Linerio panels to decorate your interior



S-LINE Mocca



S-LINE Natural



WITH VOX YOU CAN DECORATE THE ENTIRE INTERIOR





IVAR LARGE MIRROR

FOND CONTAINER




CREATIVE TALL CHEST OF DRAWERS




ESPUMO ESP205 Skirting Board S-LINE MOCCA PANEL





LINERIO M-LINE

Elegant interior design needs an appropriate setting. M-line panels with wider slats will be a perfect background for your favourite furniture and art, and the arrangement of the living room will form a harmonious whole.





M-LINE

The quiet hero in the background or the key decoration for your interior? Linerio panels will prove themselves in any role.

M-LINE Chocolate



M-LINE Mocca



M-LINE Natural




WITH VOX YOU CAN DECORATE THE ENTIRE INTERIOR

M-LINE CHOCOLATE PANEL








LINERIO L-LINE

Use the Linerio panels to create different zones at home. A home office in the living room or in the bedroom? Panels with the widest slats installed behind the desk will visually separate the work area from the rest of the room and add a cosy touch to your corner.



L-LINE

An elegant living room, a cosy bedroom, or a practical hallway? Select the right colour and type of Linerio panels to suit the effect you want to achieve in your interior.

L-LINE Chocolate







L-LINE Natural



WITH VOX YOU CAN DECORATE THE ENTIRE INTERIOR

L-LINE NATURAL PANEL



SOMO TABLE LAMP

WALL NCS S 2500- N

CREATIVE WHITE FRONT

CREATIVE Metal Knob



EVERA EV701 Skirting Board





CREATIVE BED



SKANDINAVIEN SOLID BOARD WOODEN Floor, kategatt oak

EASY INSTALLATION

jigsaw.

LOW WEIGHT

product are very easy.

IMPROVE SOUNDPROOFING

echo in large rooms.

EASY TO KEEP CLEAN

RECYCLABLE

Linerio panels are made of fully recyclable material.

PANEL FEATURES

The installation of Linerio panels is quick and easy. They are mounted with glue and can be easily cut to the desired size using a saw or



Linerio panels are made of polystyrene. This makes them light, which means that the transport and mounting of the

Thanks to the material they are made of and their spatial structure, the panels soundproof the interior and eliminate reverberation and

To clean the panels, use a damp cloth with a mild detergent.










PRACTICAL MATERIAL

Linerio panels owe their unique properties to the material from which they are made. To manufacture the panels, we use polystyrene covered with a print made by hot-stamping. Polystyrene is a modern material that is 100% recyclable. It is lightweight, durable, and easy to clean. This means that Linerio can be installed even in more demanding areas, such as the hallway, work area, or the kitchen.

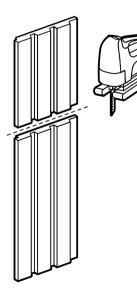


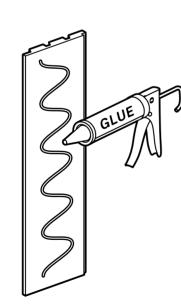
EASY INSTALLATION

Remarkable effect with little effort? With Linerio panels, it is possible. Installation is easy and intuitive, just follow a few simple steps to enjoy a beautiful wall.

STEP 1


STEP 2





Panels can be mounted vertically, horizontally, and diagonally. If you want to trim them, use a handsaw, jigsaw, or table saw.

Apply VOX adhesive on the back of the panel in the shape of the letter "S", then attach the panel to the wall.

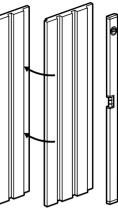


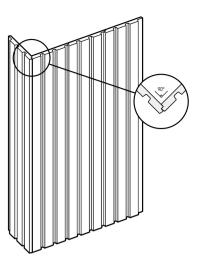
STEP 3

bottom, moving up.

FINISHING TRIMS

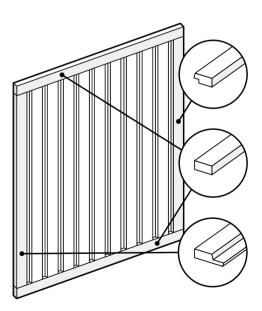
and bottom of the wall.





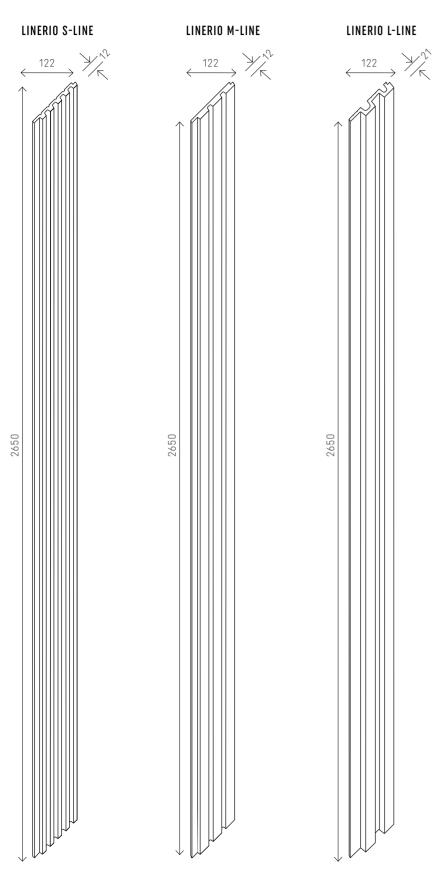
Always lay the panels starting from the left and then moving right and starting from the


Remember to connect the panels carefully in the outer corner. All you have to do is slot them in one another at 90 degrees.



To finish the wall, use the system trims, which, like panels, are mounted with adhesive. For each of the panel types, you can choose the right and left trims, while the universal trim will allow you to finish the top







S-LINE LEFT TRIM 2650x28x12

M-LINE LEFT TRIM 2650x42x12

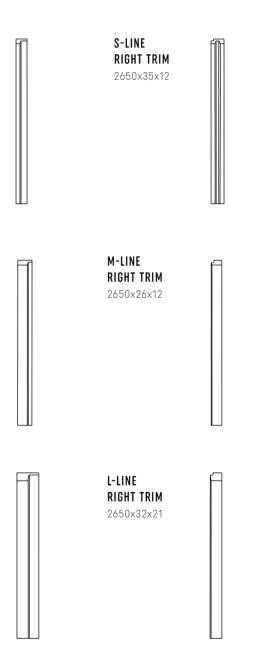
L-LINE LEFT TRIM 2650x61x21

UNIVERSAL TRIM U 2650x25x12

Π

FINISHING TRIMS

Every detail is important in interior design, which is why we offer finishing trims in the colours of Linerio panels. Elegant panelling in the hallway, an openwork wall in the bedroom, or maybe a slatted wall and ceiling? Decide for yourself, and the finishing trims in Natural, Mocca, and Chocolate will complement the arrangement.



LIST OF PANELS



2620x125x12 -TRIM 2650x26x12 3-TRIM 2650x26x12

LINERIO M-LINE



LINERIO S-LINE 2650x122x12

MDCCA L-TRIM 2650x28x12 R-TRIM 2650x35x12



LINERIO L-LINE



LINERIO M-LINE 2650x122x12



LINERIO L-LINE 2650x122x21



30



ttions of the presented products. This catalo<mark>g</mark>ue is published for reference purposes o<mark>nly.</mark> The catalogue ut photos are only used as decoration and are not for sale. Copying and distribution of any materials colours in the catalogue may differ from reality. All data contained in the catalogue are valid





